

### Thanks for downloading!

In this document you will find cards that will help your students create their own Picasso portraits. You can see how I used them and the steps in my art lesson in this **BLOG POST!** 

If you want customised products (like this one or different) for your class, don't hesitate in contacting me through my email: pdl.patrideleon@gmail.com

Happy Teaching! Patricia


P.S: Please if you find this resource useful, go to my TPT store and leave a review HERE!





My blog: For the 100th Time!


## EYES

# No.

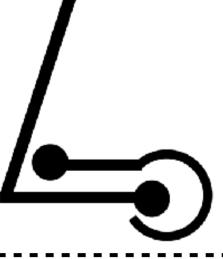




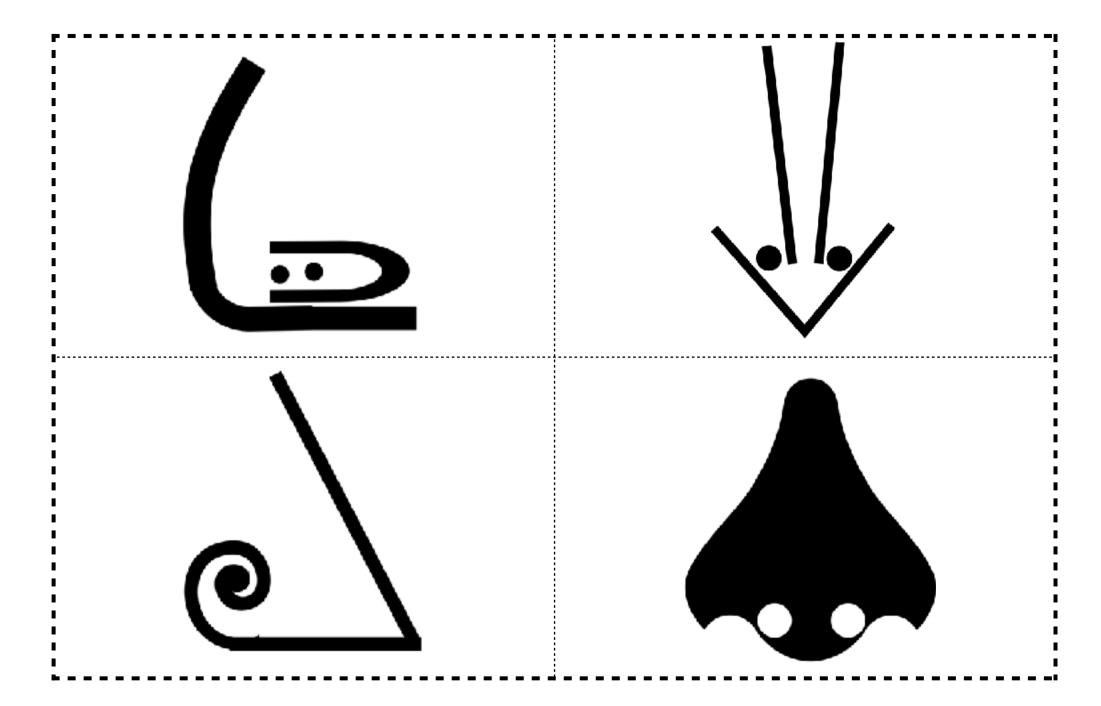


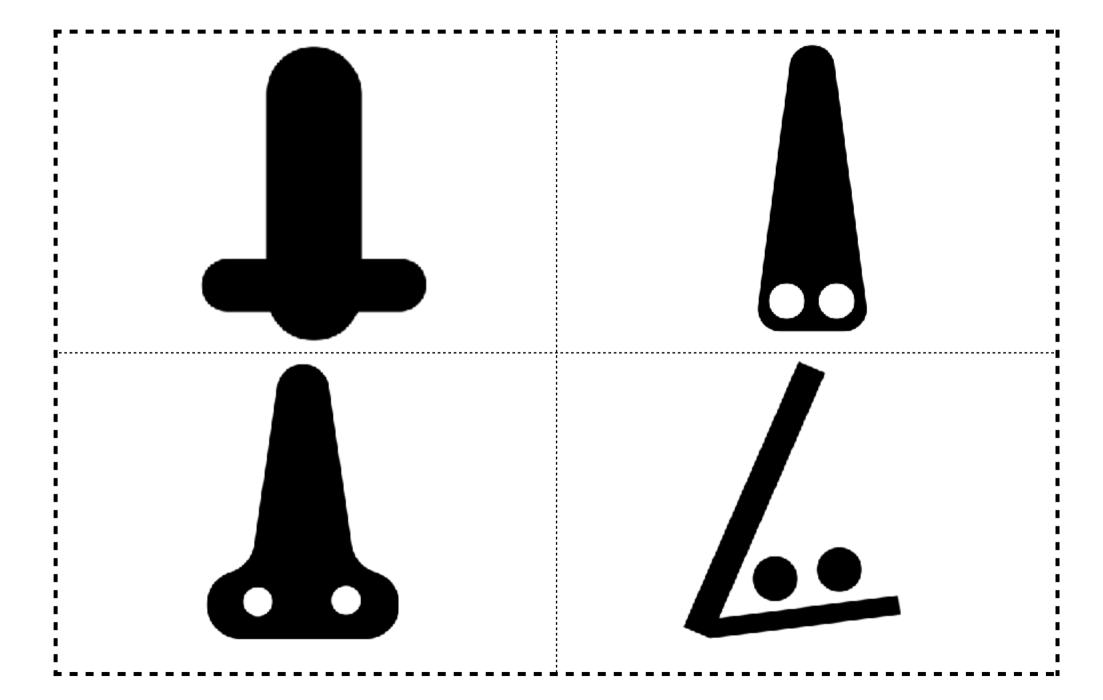


## NOSE










mouth



### Thank you for downloading! facebook link

All rights reserved by author.

Permission to copy for single classroom use only.

Electronic distribution limited to single classroom use only.

No part of this document should be sold, edited or posted online without the direct permission of the author.



My blog: For the 100th Time!

graphics By: for the 100th Time

