# Half Term Holiday Fun!

\*\*\*\*\*\*\*

Why not try some of these activities during your February Half Term. How many can you complete?


# **Chinese New Year**

This celebration will be taking place (12<sup>th</sup> February – 17<sup>th</sup> February).

- Learn about Chinese New Year https://www.bbc.co.uk/newsround/38668427
- Try some craft-based activities such as making lanterns, dancing dragons or a picture of the Ox (year of the Ox)
- Why not try dragon dancing? https://www.bbc.co.uk/cbeebies/watch/lets-go-clubchinese-lion-dance







### **Nature Walk**

Why not walk to the beach, park, nearest woodland or play in your garden? Spend time looking at the environment. Can you spot local wildlife? Why not create a sculpture using the materials you have found?

## **Shortbread Biscuits**

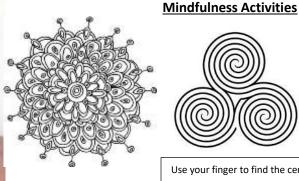
150g plain flour, plus extra for dusting 100g butter, chilled and cubed 50g caster sugar, plus 1 tbsp for sprinkling


Heat the oven 170C/150C fan/gas 3. Put the flour, butter and sugar into a mixing bowl. Use your hands to combine the ingredients until the mixture looks like breadcrumbs, then squeeze until it comes together as a dough.

On a lightly floured surface, roll out the dough to ½ cm thick. Cut the dough into fingers and place on a lined baking tray. Use a fork to create imprints, then sprinkle with the remaining caster sugar.

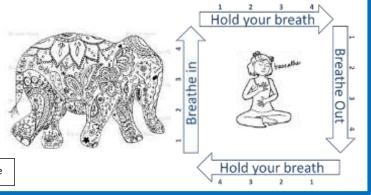
Chill the dough in the fridge for 20 mins, then bake for 15-20 mins until golden brown. Remove the shortbread fingers from the oven and leave to cool on the tray for 10 mins.

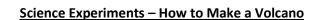






Use your finger to find the centre





#### Materials:

10 ml of washing up liquid

100 ml of cold water

400 ml of white vinegar

Food colouring

Baking soda slurry (fill a cup about ½ with baking soda, then fill the rest of the way with water)

Empty 2 litre soda bottle

#### Instructions:

NOTE: This should be done outside due to the mess.

Combine the vinegar, water, dish soap and 2 drops of food colouring into the empty soda bottle.

Use a spoon to mix the baking soda slurry until it is all a liquid.

Eruption time! ... Pour the baking soda slurry into the soda bottle guickly and step back!

> Why not try some other fun science experiments? https://www.sciencefun.org/kidszone/experiments/

### **Scavenger Hunt**

A scavenger hunt is a game in which someone prepares a list with specific items for the other person to find. This scavenger hunt could be completed

either inside or outside. Good luck hunting!



\*\*\*\*\*\*

Some items you could try and find at home...

# Bonus Hunting!



- Magnetic
- Translucent
- Flexible
- That weights over 500g but less than 1kg



# **Game Fun!**

Card games - Snap, Go fish, Solitaire, Uno Play a boardgame – Cluedo, Monopoly, Operation, Guess Who, Pie Face, HeadBanz, Connect 4, Chess/Draughts, Snakes and Ladders Create your own board game

# **Get Creative!**

Why not spend some time drawing, painting, sculpting (using junk modelling) or building!









